

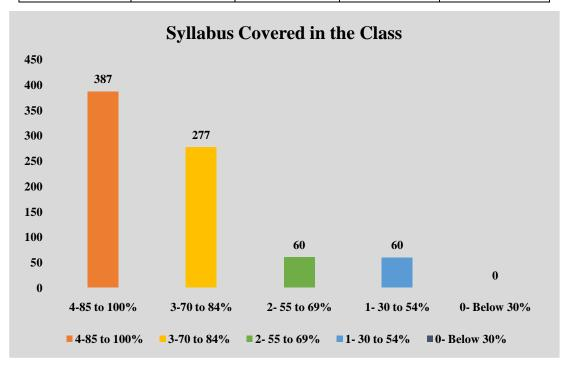
The Berar General Education Society's SMT. LAXMIBAI RADHAKISAN TOSHNIWAL COLLEGE OF COMMERCE, AKOLA

Criterion II – Teaching Learning and Evaluation Student Satisfaction Survey on Teaching Learning Process

Following questionnaire was designed for online student satisfaction survey regarding teaching learning process 1. How much of the Syllabus was covered in the class?

4	85 to 100%
3	70 to 84%
2	55 to 69%
1	30 to 54%
0	Below 30%

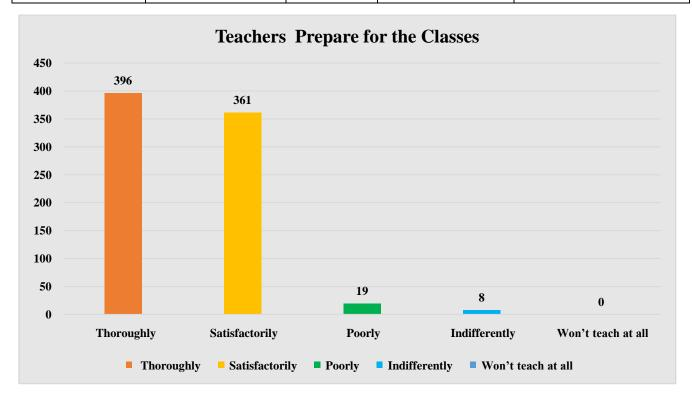
4 – 85 to 100%	3 – 70 to 84%	2 – 55 to 69%	1-30 to 54%	0 –Below 30%
387	277	60	60	0



2. How well did the teachers prepare for the classes?

4	Thoroughly
3	Satisfactorily
2	Poorly
1	Indifferently
0	Won't teach at all

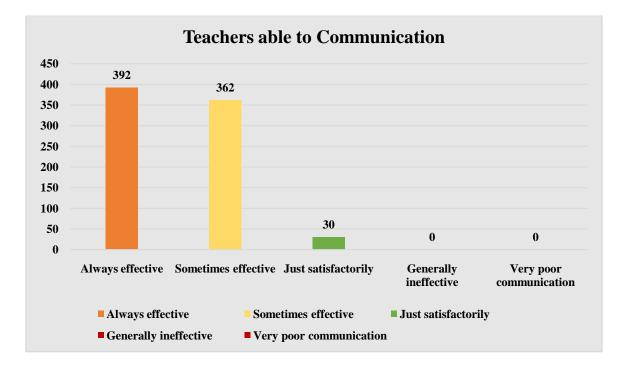
4 - Thoroughly	3 - Satisfactorily	2- Poorly	1 - Indifferently	0 - Won't teach at all
396	361	19	8	0



3. How well were the teachers able to communicate?

4	Always effective
3	Sometimes effective
2	Just satisfactorily
1	Generally ineffective
0	Very poor communication

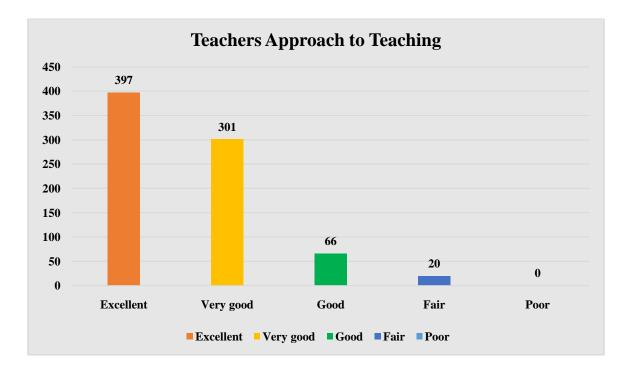
4 - Always	3 - Sometimes	2 - Just	1 - Generally	0 - Very poor
effective	effective	satisfactorily	ineffective	communication
392	362	30	0	0



4. The teacher's approach to teaching can best be described as

4	Excellent	
3	Very good	
2	Good	
1	Fair	
0	Poor	

4 - Excellent	3 - Very good	2 - Good	1 - Fair	0 - Poor
397	301	66	20	0

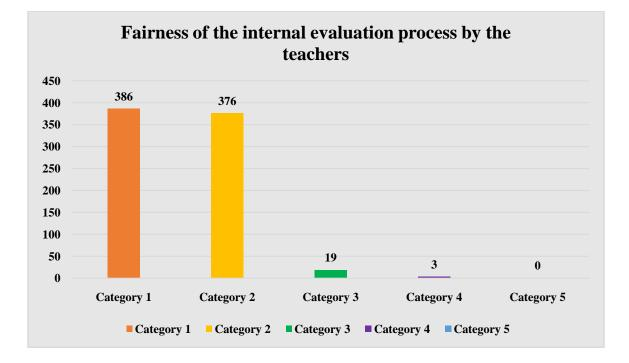


5. Fairness of the internal evaluation process by the teachers.

Teacher are fair for the internal evaluation process

4	Always fair
3	Usually fair
2	Sometimes unfair
1	Usually unfair
0	Unfair

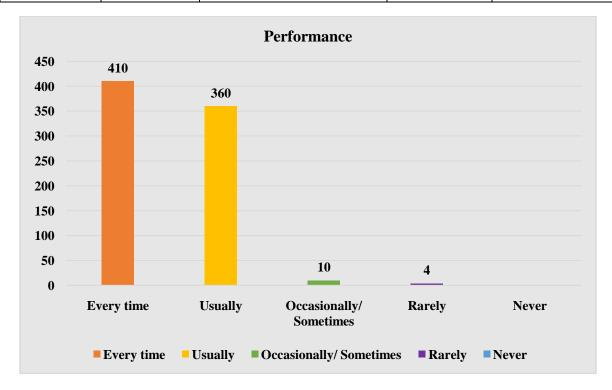
4 - Always fair	3 - Usually fair	2 - Sometimes unfair	1 - Usually unfair	0 - Unfair
386	376	19	3	0



6. Was your performance in assignments discussed with you?

4	Every time
3	Usually
2	Occasionally/ Sometimes
1	Rarely
0	Never

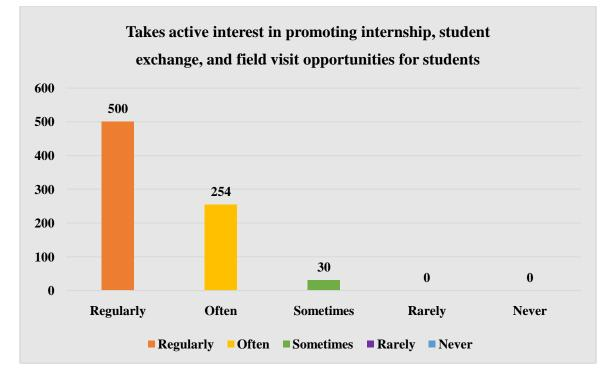
4 – Every time	3 - Usually	2 - Occasionally / Sometimes	1 - Rarely	0 - Never
410	360	10	4	0



7. The institute takes active interest in promoting internship, student exchange, and field visit opportunities for students.

4	Regularly
3	Often
2	Sometimes
1	Rarely
0	Never

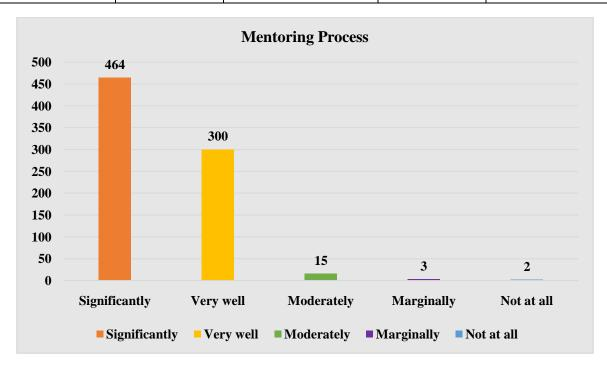
4 - Regularly	3 - Often	2 -Sometimes	1 - Rarely	0 - Never
500	254	30	0	0



8. The teaching and mentoring process in your institution facilitates you in cognitive, social and emotional growth.

4	Significantly
3	Very well
2	Moderately
1	Marginally
0	Not at all

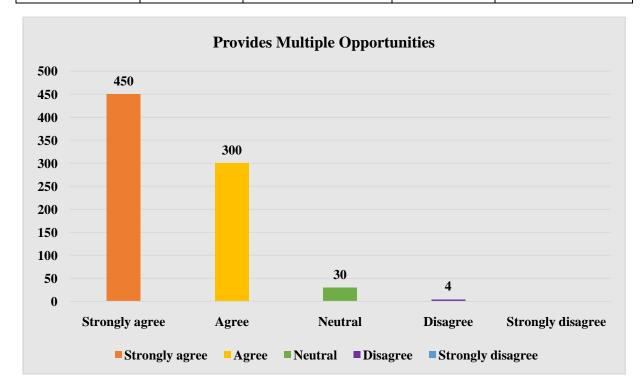
4 - Significantly	3 – Very well	2 - Moderately	1 - Marginally	0 - Not at all
464	300	15	3	2



9. The institution provides multiple opportunities to learn and grow.

4	Strongly agree
3	Agree
2	Neutral
1	Disagree
0	Strongly disagree

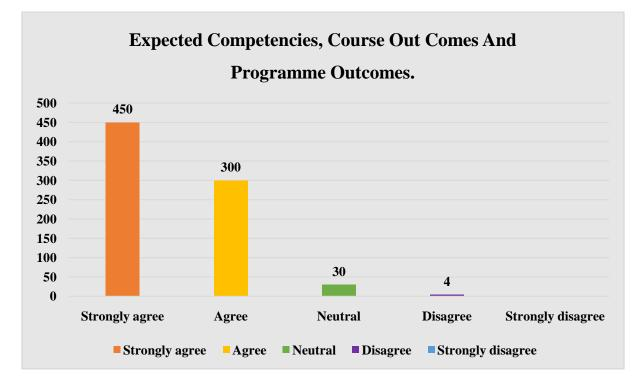
4 - Strongly Agree	a 3 - Agree	2 - Neutral	1 - Disagree	0 - Strongly disagree
450	300	30	4	0



10. Teachers inform you about your expected competencies, course out comes and programme Outcomes.

4	Every time
3	Usually
2	Occasionally/ Sometimes
1	Rarely
0	Never

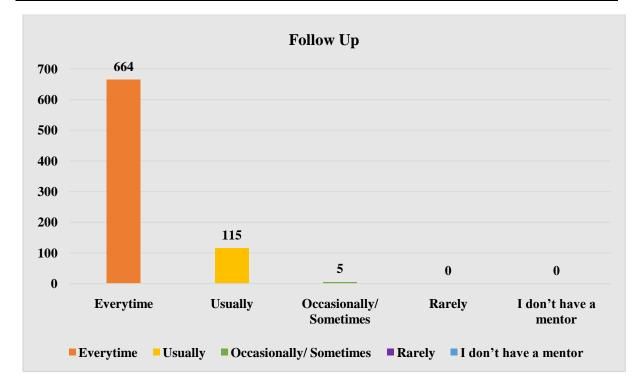
4 - Every Time	3 - Usually	2 - Occasionally / Sometimes	1 - Rarely	0 - Never
450	304	20	10	0



11. Your mentor does a necessary follow-up with an assigned task to you.

4	Every time
3	Usually
2	Occasionally/ Sometimes
1	Rarely
0	I don't have a mentor

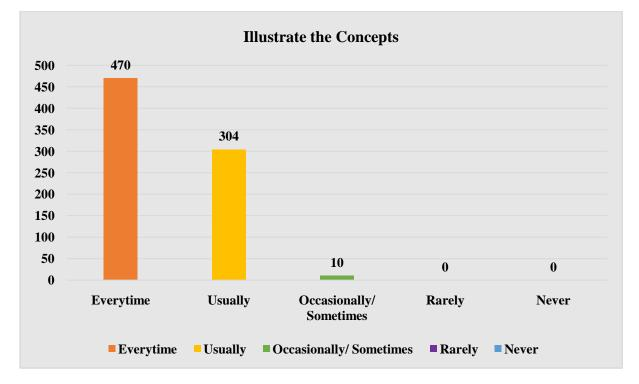
4 - Every Time	3 - Usually	2 - Occasionally / Sometimes	1 - Rarely	0 - I don't have a mentor
664	115	5	0	0



12. The teachers illustrate the concepts through examples and applications.

4	Every time
3	Usually
2	Occasionally/ Sometimes
1	Rarely
0	Never

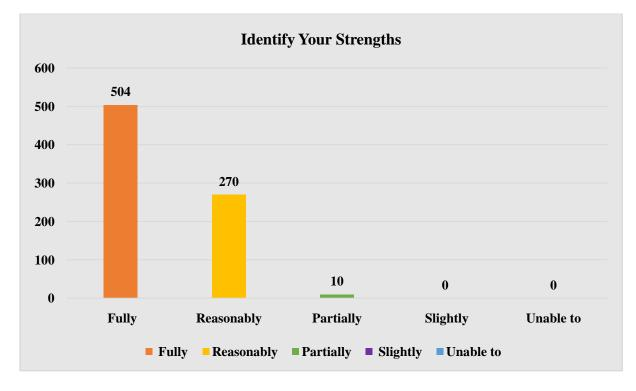
ſ	4 - Every Time	3 - Usually	2 - Occasionally / Sometimes	1 - Rarely	0 - Never
	470	304	10	0	0



13. The teachers identify your strengths and encourage you with providing right level of challenges.

4	Fully
3	Reasonably
2	Partially
1	Slightly
0	Unable to

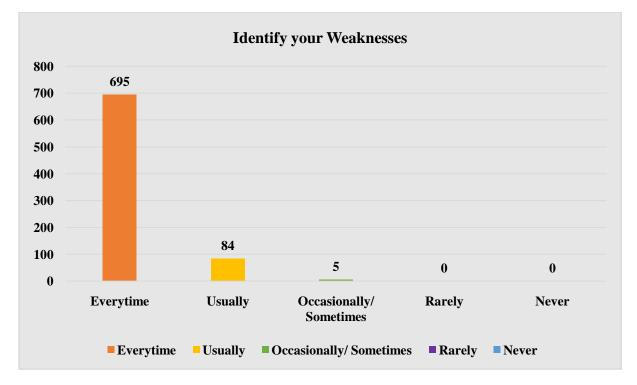
4 - Fully	3 - Reasonably	2 - Partially	1 - Slightly	0 - Unable to
504	270	10	0	0



14. Teachers are able to identify your weaknesses and help you to overcome them.

4	Everytime
3	Usually
2	Occasionally/ Sometimes
1	Rarely
0	Never

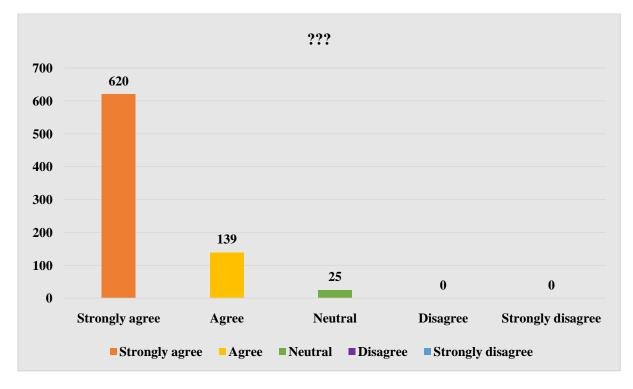
4 – Every time	3 - Usually	2 - Occasionally / Sometimes	1 - Rarely	0 - Never
695	84	5	0	0



15. The institution makes effort to engage students in the monitoring, review and continuous quality improvement of the teaching learning process.

4	Strongly agree
3	Agree
2	Neutral
1	Disagree
0	Strongly disagree

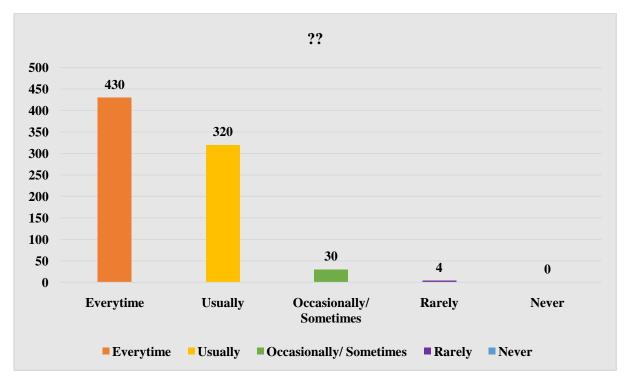
4 - Strongly agree	3 - Agree	2 - Neutral	1 - Disagree	0 - Strongly disagree
620	139	25	0	0



16. The institute / teachers use student centric methods, such as experiential learning, participative learning and problem solving methodologies for enhancing learning experiences.

4	To a great extent
3	Moderate
2	Some what
1	Very little
0	Not at all

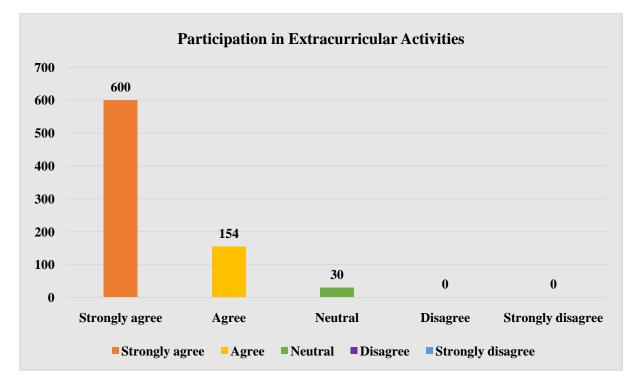
4 - To a great extent	3 - Moderate	2 - Some what	1 - Very little	0 - Not at all
430	320	30	4	0



17. Teachers encourage you to participate in extracurricular activities.

4	Strongly agree
3	Agree
2	Neutral
1	Disagree
0	Strongly disagree

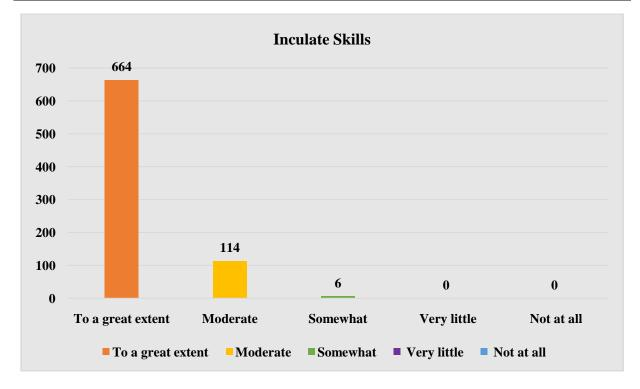
4 - Strongly Agree	3 - Agree	2 - Neutral	1 - Disagree	0 - Strongly disagree
600	154	30	0	0



18. Efforts are made by the institute/ teachers to inculcate soft skills, life skills and employability skills to make you readyforthe world ofwork.

4	To a great extent
3	Moderate
2	Somewhat
1	Very little
0	Not at all

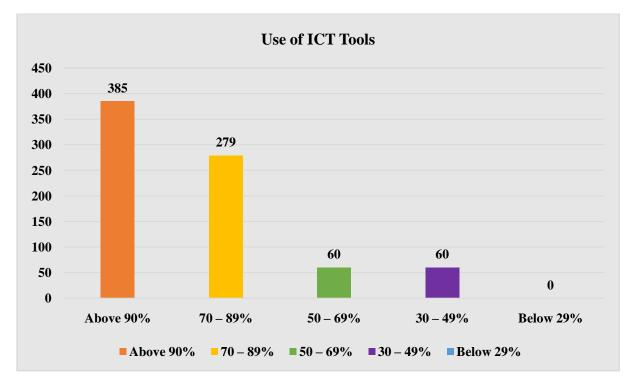
4 - To a great extent	3 - Moderate	2 - Somewhat	1 - Very little	0 - Not at All
664	114	6	0	0



19. What percentage of teachers use ICT tools such as LCD projector, Multimedia, etc. whileteaching.

4	Above90%
3	70 - 89%
2	50 - 69%
1	30 - 49%
0	Below29%

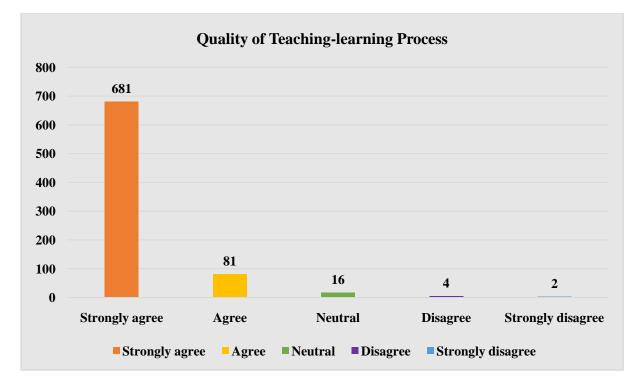
4 - Above 90 9	% 3 - 70 to 89 %	2 - 50 to 69 %	1 - 30 to 49 %	0 - Below 29 %
385	279	60	60	0



20. The overall quality of teaching-learning process in your institute is very good.

4	Strongly agree
3	Agree
2	Neutral
1	Disagree
0	Strongly disagree

4 - Strongly agree	3 - Agree	2 - Neutral	1 - Disagree	0 - Strongly disagree
681	81	16	4	2



Director / Co-ordnator I. Q. A. C. Sant. L. R. T. College of Commerce, AKOLA



PR

Smt. L. R. T. College of Commerce, Akola